# **KONE SIGNALIZATION**

Our versatile, modern signalization range has everything you need to ensure clear guidance and make elevators as easy as possible for people to use. It includes flush and surface-mounted devices with a huge variety of options to cater for every possible design vision and practical requirement, including vandal-resistant features and options to ensure elevators are accessible for the visually impaired.



222

15

5

6

11

16 13

10

4

### KSS 700 – BUILT FOR TODAY, READY FOR TOMORROW

**5**^

....

KONE

100

00000

0

0

CAR OPERATING PANEL (COP) - MODULAR SYSTEM

5↑

...

KONE

٦٢

6

6

0

80

0

٢

5^

KONE

6

6000

0

0

10

0.5 %

KONE

6

6

4 3

0 0

0

•

The flush-mounted KSS 700 signalization family for residential and commercial buildings is a revolution in elevator design. Its modular structure means you can swap out different elements - such as the faceplate, display, and even buttons - to add new functions and create a unique look and feel.

**5**<sup>+</sup>

....

6

6

0

0 0

0

•

Note: Partial height not included KSS 700 not available for NanoSpace DX

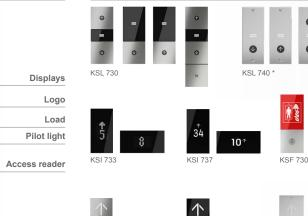
\* Custom dimensions

E Extended lead time

0

0

0



KSH 730


Buttons

Key switch

LANDING DEVICES







DISPLAYS



#### COP FACEPLATE FINISHES



ST4 (F)



MP1 (H) HTIN CB CG Silver Brushed Silver Polished Golden Mirror Carbon Black Copper Gold Stainless Steel Stainless Steel Polished Brushed Brushed Stainless Steel Stainless Steel Stainless Steel (Anti-fingerprint)(Anti-fingerprint)




KSC 733 Full height KSC 737 Full height

# KSS D – DESIGN FREEDOM AT ITS BEST

The KSS D signalization family for residential and commercial buildings is ideal when you want to give your elevators an eye-catching visual edge. It features a vast array of options for faceplate colors and finishes, including modern stainless steel and printed hard-coated polycarbonate, as well as landing devices to match.

The KSS D family also includes special graphics package options that support learning and improve accessibility, such as button color-coding to help children remember floor numbers and large numbers to aid people with visual impairments.



### KSS 280 – MODERN DESIGN

6个

KONE

KSC 266

Full height

Surface mounted

The KSS 280 signalization family is designed to provide simple, reliable guidance in low and medium-rise residential buildings.

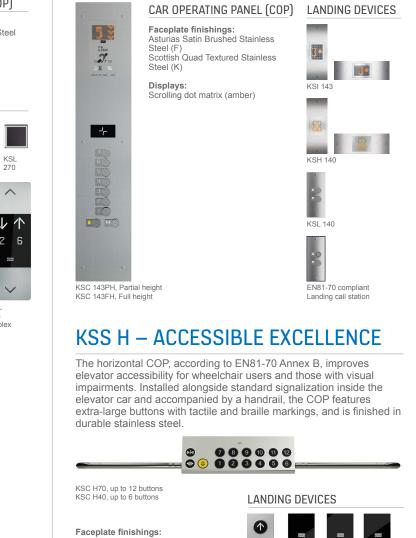
Available with a partial or full-height COP, it features a sleek, hardwearing stainless steel faceplate and clear segmented LCD displays for the COP and landing devices.

	CAR OPERATING PANEL (COP)					
	Faceplate finishings: Asturias Satin Brushed Stainless Steel (F)					
	Displays: Segmented LCD					
	LANDING DEVICES					
<b>?个</b> <sup>燕 24</sup> ▲ 2000 ◆ 5 %	<b>Ч</b> ↑ КSI 286	KSI 280		<b>1</b> KSJ 280	KSL 270	
		^			~	
	KSL 280	······································				
		KSL 284	KSL 286 Simp		KSL 286 Duplex	
	3↑					
	7 5 5 3 7 1 *		Ľ	•		
KSC 276 Full height, Flush mounted	KSC 286 Partial height Surface mour		red <mark>do</mark> winne	<mark>ot</mark> desi r 2012	gn awar	d

# KSS 140 - READY FOR ANYTHING

The KSS 140 vandal-resistant signalization family is designed for low and mid-rise buildings where the elevator equipment needs to be able to cope with tough challenges.

Everything from the faceplate to the buttons, displays, and even the screws, is designed to be vandal resistant. KSS 140 signalization complies with the EN81-71 (Cat 1) standard for vandal-resistant elevators.



Faceplate finishings: Asturias Satin Brushed Stainless Steel (F)

Displays: None

 KONE provides innovative and eco-efficient solutions for elevators, escalators, automatic building doors and the systems that integrate them with today's intelligent buildings.

We support our customers every step of the way; from design, manufacturing and installation to maintenance and modernization. KONE is a global leader in helping our customers manage the smooth flow of people and goods throughout their buildings.

Our commitment to customers is present in all KONE solutions. This makes us a reliable partner throughout the life cycle of the building. We challenge the conventional wisdom of the industry. We are fast, flexible, and we have a well-deserved reputation as a technology leader, with such innovations as KONE MonoSpace<sup>®</sup> DX, KONE NanoSpace<sup>™</sup> and KONE UltraRope<sup>®</sup>.

KONE employs close to 57,000 dedicated experts to serve you globally and locally.

#### **KONE CORPORATION**

#### Corporate offices

Keilasatama 3 P.O. Box 7 FI-02151 Espoo Finland Tel. +358 (0)204 751

#### www.kone.com

This publication is for general informational purposes only and we reserve the right at any time to alter the product design and specifications. No statement this publication contains shall be construed as a warranty or condition, express or implied, as to any product, its fitness for any particular purpose, merchantability, quality or representation of the terms of any purchase agreement. Minor differences between printed and actual colors may exist. KONE MonoSpace® DX, KONE EcoDisc®, KONE Care® and People Flow® are registered trademarks of KONE Corporation. Copyright © 2020 KONE Corporation.